ShadowVoD: Performance Evaluation as a Capability in Production P2P-CDN Hybrid VoD Networks

Hanzi Mao, Chen Tian, Jingdong Sun, Junhua Yan, Weimin Wu, and Benxiong Huang Huazhong University of Science and Technology Email: {hanzimao, tianchen, sunjd, junhuayan, wuwm, huangbx}@ hust.edu.cn

Abstract-Video-on-Demand (VoD) services have achieved great success recently. Most such streaming systems are P2P-CDN hybrid systems. To ensure reliable performance, the most efficient way is to subject those VoD streaming networks to large-scale, realistic performance evaluations. Our previous ShadowStream system is a production Internet live streaming network with performance evaluation as a built-in capability. In this paper, we extend the same idea into the VoD services. There exists significant difference between live and VoD, hence ShadowStream cannot be directly used in VoD context. Firstly, clients in P2P-VoD service are not synchronized in viewing progress; secondly, in VoD there exists interactive operations (e.g., pause and drag); thirdly, the different playpoints of users also bring difficulty to replacing departed real clients. In this paper, we solve all above mentioned challenges. We implement ShadowVoD and demonstrate its benefits through extensive evaluations.

I. INTRODUCTION

In recent years, Video-on-demand (VoD) service has become the most popular Internet streaming application. With a VoD service, users can view previously recorded video content at a different time [1]. It is believed that the VoD traffic will triple by 2015, which equivalents to 3 billion DVDs per month [2]. Most such streaming systems are P2P-CDN hybrid systems; it becomes more and more important to guarantee that VoD service networks can provide reliable performance.

To ensure reliable performance, the most efficient way is to subject those VoD streaming networks to large-scale, realistic performance evaluations. Traditional testing technologies, such as lab/testbed testing [7], [8], fail to obtain reliable testing results due to the lack of both scale and realistic features. For example, it is hard for a testbed to capture the heterogeneous network features such as PowerBoost [9] in cable networks, large hidden buffers in access networks [10], and shared bottlenecks at ISP peering or enterprise ingress/egress links [12]. It is clear that only in large-scale, realistic environment, the capacity of VoD networks to handle increasingly complex Internet and large number of users can be fully tested.

In ShadowStream [13], we introduces *live testing*, where performance evaluation is a built-in capability in production Internet live streaming networks: a production streaming network itself can be a unique testing system with both scale and realism. Two major challenges are solved. The first is protection: since real viewers are used in testing, live testing needs to protect the real viewers from possible performance failures of experimental systems; the second is orchestration, where desired experimental scenarios (e.g., flash-crowd) can be orchestrated by adding real viewers.

In this paper, we extend the live testing capacity to VoD systems, which is called *ShadowVoD*. The new *live testing* system built in production Internet VoD streaming networks, with the major objective of obtaining accurate testing results, should also guarantee both protection and orchestration.

There exists different playback and interaction pattern between live and VoD systems; as a result, the testing system designed for live streaming can not be directly applied to VoD networks. To be more specific, we shall address three key challenges that are not presented in live streaming.

Firstly, clients in P2P-VoD service are not synchronized in viewing progress as those in live streaming systems [3]. In live, the newest video piece is constrained by the current time; viewers' playpoints (currently viewing video piece) are close to each other, and can not be lag from real time too much. While in VoD, due to the different start time of clients, the playpoints are different; also, due to the content prefetch characteristic of VoD, it is necessary for clients to store previously watched video pieces to help each other. Therefore, the content play buffer (which is the key data structure of a streaming client software), should be redesigned for VoD.

Secondly, another major difference between VoD and live streaming is that in VoD there are interactive operations. In live, viewers' interactions are limited; they are only permitted to start or stop watching a streaming. Differently, in VoD users can pause and drag at any time they want. We should guarantee that real viewers' quality of experience is not affected after the live testing design is implemented. In addition, evaluations based on real viewers as they naturally pause and drag, may not always match the expected patterns of developers. It is more desirable that testing clients' behavior scenarios of pause and drag can be created.

Thirdly, the different playpoints of users also bring difficulty to replacing departed real clients. A distributed orchestration is introduced in ShadowStream where each client locally chooses to become a replacement candidate or not based on the possibility distributed by the orchestrator. However, it is more advisable to select specific users as substitutes of early departed clients in VoD as we should take their different playpoints into consideration.

We solve all above mentioned challenges in this paper. We implement ShadowVoD and demonstrate its benefits through extensive evaluations. The rest of the paper is organized as follows: In Section II we present how ShadowStream achieves the *PCE* scheme in live. Section III contains the client design and implementation in ShadowVoD. Behavior emulation of

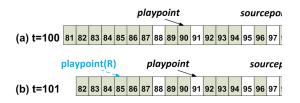


Fig. 1. Streaming machine buffer: (a) at t=100; (b) at t=101. [13] pause and drag are described in Section IV. We evaluate the behavior of ShadowVoD on a complete VoD streaming system we implement. Results are shown in Section V to testify the practicability of ShadowVoD. Section VI concludes the paper.

II. BACKGROUND

A. Streaming Basics

A key capability to ensure streaming networks providing reliable performance is to subject them into large-scale, realistic performance evaluations. ShadowStream is a novel Internet live streaming system that integrates performance evaluation as an intrinsic capability. It is a hybrid P2P-CDN piece based streaming system, where a live streaming client downloads and uploads streaming data in units of pieces. In ShadowStream, a self-complete set of algorithms to download and upload pieces is called a streaming machine or a machine for short.

The machine's play buffer keeps track of pieces that are already downloaded as well as the pieces that the machine needs to download. Figure 1 (a) is an example illustrating the play buffer status at time t = 100 of a client *i*. The index of a piece is the time that the piece was produced at the source; a shaded piece is one that has been downloaded. the right most piece of play buffer is the most recent piece produced by the source. We refer to this piece as the *sourcepoint*. Another important piece at an instance of time is the next piece to be delivered to the media player at the client. We refer to it as the playpoint. For the example in Figure 1 (a), the playpoint is 90. The playpoint and sourcepoint advance in time. Figure 1 (b) shows the advancement of the playbuffer from Figure 1 (a). We see that at the next time t = 101, the playpoint becomes 91, and the sourcepoint becomes 101. If the client is not able to download any piece during t = 100 to t = 101, then the machine fails to download piece 91 in time and we say that the piece is missing.

B. ShadowStream

ShadowStream needs to address two major challenges. The first is protection: since real viewers are used, live testing needs to protect the real viewers quality of experience from the performance failures of experimental systems. The second is orchestration: live testing needs to orchestrate desired experimental scenarios from production viewers, without disturbing their quality of experiences.

In the design of ShadowStream, three streaming machine run concurrently. The current production streaming version is named *production*; the streaming machine which downloads pieces directly from a dedicated CDN resources is called *rCDN*; the streaming machine called *experiment* contains the experimental algorithms of which we want to make performance evaluations. ShadowStream applies a novel Experiment \rightarrow Validation \rightarrow Repair scheme. The key idea is to handle each downloading task of a piece in a temporal sequential pattern. To reveal the true performance of *experiment*, ShadowStream assigns the task of downloading a piece first to *experiment* alone. If *experiment* cannot download it by its playpoint, *rCDN* takes over the responsibility and try to "repair" by downloading from CDN. If the repair of *rCDN* fails, *production* shall try to download it as a final protection. We evaluate the performance of the testing VoD streaming network by the piece missing ratio of *experiment*. Fig.2 shows how this scheme works.

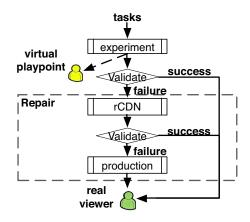


Fig. 2. The $Experiment \rightarrow Validation \rightarrow Repair$ scheme of ShadowStream.

A streaming hypervisor is introduced to inform streaming machines of pieces which they should download respectively. Conceptually the total downloading range spanning from real playpoint to sourcepoint is divided into three parts by *production*, *rCDN* and *experiment* sequentially. Each part is referred as the task window of corresponding streaming machine. The playpoint and sourcepoint advance in time along with the task windows and the piece missed by the right task window becomes the downloading task of the left one.

To ensure that the failure of *experiment* is not visible to the real viewer during our evaluation, we need that the playpoint of *experiment* is not the actual viewer visible playpoint. Hence, we say that the playpoint of an experimental streaming machine is a *virtual playpoint*, and the playpoint of a *production* streaming machine is a *real playpoint*.

A ShadowStream client always starts with *production* alone. Then at certain computed time, corresponding *rCDN* and *experiment* are notified to join the test to create desired testing client behavior scenarios. Their state before joining the test can be considered as missing every piece, the virtual "arrival" and "departure" of *rCDN* and *experiment* are simple state transition.

III. CLIENT DESIGN AND IMPLEMENTATION

We start with the design and implementation of ShadowVoD client and focus on the change of the play buffer and task window management. The novel *PCE* scheme is still implemented in ShadowVoD with a mechanism of flexible window length of *rCDN* introduced.



Fig. 3. The play buffer of PCE in ShodowVod.

A. Streaming Machine

In ShadowVoD, clients download and upload streaming data in units of pieces. Each piece is assumed to contain 1-second of streaming data. Here we introduce the play buffer to record the status of pieces about whether they have been downloaded or still need to be downloaded.

Different from live streaming, where the newest piece is constrained by the current time and can thus be defined as the sourcepoint, in VoD all movie data is already there, and there does not exist the sourcepoint anymore. Instead we define the right most piece of the play buffer as the bufferpoint. Both the play buffers of *production* and *experiment* are divided into two parts; the left one is called back buffer while the right one is referred as front buffer. The real playpoint and virtual playpoint serve as medians to partition the two streaming machines respectively. We should notice that the piece missing ratio is collected at the playpoint instead of the left boundary of back buffer. Fig.3 illustrates the play buffer of the new *PCE* layout in ShowdowVoD.

B. PCE Design

We still adopt the *PCE* scheme in ShadowVoD. When downloading a piece, the hypervisor will assign this task following a sequential *experiment-rCDN-production* scheme. The downloading task would be assigned to next streaming machine if the previous one fails, thus testing users' quality of experience is guaranteed.

Besides, we propose a new mechanism that the window length of *rCDN* is flexible to achieve clients' pause behavior emulation. Assuming that we already know the frequency of actual users's pause for a certain video; we define the average of it as X_0 . And we desire to make evaluations of *experiment* based on this video for the average frequency of pause as X_1 .

• Situation a: If $X_1 = X_0$, the behavior of the task windows of the three streaming machines should be consistent with the behavior of users, which means once a user pauses the movie, the task windows stop moving forward while the downloading of pieces can continue.

• Situation b: If $X_1 > X_0$, we have to simulate additional users' behavior of pause for *experiment* and guarantee the real viewers' quality of experience at the same time. The additional pause should behave like actual users' behavior including distributions of pause position and pause duration [15].

• Situation c: If $X_1 < X_0$, at certain times, when users choose to pause, we should let the task window of *experiment* continues to move forward while *rCDN* and *production* pause along with users.

The basic idea to achieve this mechanism is this: make the window length of *rCDN* flexible. The right boundary of *rCDN* (ie. The left boundary of *experiment*) could be freely shifted.

For the additional frequency $(X_1 - X_0)$ in *situation b*, we simulate users' behavior of pause. After getting the message

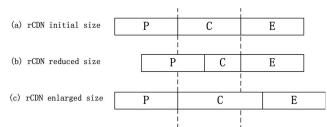


Fig. 4. Flexible window length of rCDN.

from the hypervisor, the *experiment* buffer position freezes. To shield real users from being affected, *production* and *rCDN* move forward as usual. The trick here is that the hypervisor would dynamically advance the left boundary of *rCDN* but freeze the right boundary. The length of *rCDN* would be dynamically reduced as presented in Fig.4 (b) compared with the initial task window length of all three streaming machines shown in Fig.4 (a).

For *situation c*, we choose to let *experiment* move forward as usual while the *production* and *rCDN* buffer positions freeze. The hypervisor would dynamically advance the right boundary of *rCDN* but freeze the left boundary accordingly. The length of *rCDN* would get enlarged. Fig.4 (c) describes such situation.

The freely shifted right boundary of *rCDN* makes it possible to emulate users' pause behavior based on frequency different from what real users choose to do. Algorithm details and other issues will be discussed in Section IV.

C. Task Window Management

In ShadowVoD, task window management is implemented by a simple streaming *hypervisor* to notify a streaming machine about pieces which it should download.

Here, we use two new functions *x.getLength()* and *x.getPlayTime()*. The *x.getLength()* function is used to get the length of the downloading task window of each streaming machine. Specially, for *production* and *experiment* the return values are the length of their front buffers. The *x.getPlayTime()* function is used to define the left boundaries of the downloading task windows. For *production*, it is the real playpoint, but for *rCDN* and *experiment*, they are actually virtual playpoints. We make this change because there does not exist sourcepoint in VoD anymore. And we can always confirm the playpoint of *production* easily, the playpoints of the other two streaming machines can be identified accordingly. The start time and returned values of *getPlayTime()* are listed in TABLE I. The subscripts *l.front* and *l.back* represent the length of front buffer and back buffer respectively.

TABLE I. RESULTS OF CALLING getPlayTime().

machine	start time	getPlayTime()	
production	Viewer arrival	playpoint	
rCDN	Enter testing	playpoint+pl.front	
experiment	Enter testing	$playpoint+p_{l.front}+c_{length}+e_{l.back}$	

IV. DISTRIBUTED BEHAVIOR EMULATION

A major difference between live and VoD is that users can choose to pause or drag at any time they want in VoD scenario. The performance evaluations of VoD networks should be deliberately designed to consider such interactive operations.

A. Pause Emulation

A novel methodology of flexible task window length of rCDN is proposed to emulate the pause behavior as presented in Section III. Here we discuss the orchestration and protection issues.

1) Emulation Orchestration: We employ the orchestrator to achieve the mechanism to control a large number of real clients about their emulation behavior. The distributed orchestration is adopted. Assuming the orchestrator already knows the actual frequency X_0 and the frequency X_1 based on which we want to make evaluations. The orchestrator only needs to embed these two parameters into keep-alive response messages, and distributes to all clients who have already joined testing.

When the hypervisor of a testing viewer receives the two parameters, it compares them firstly. If $X_1 = X_0$, when the hypervisor is informed of users' pause, it send messages to all three streaming machines to stop them from moving forward. If $X_1 > X_0$, we arrange the extra frequency as they are uniform distributed, and their pause duration should follow the the same distribution with real clients. If $X_1 < X_0$, every time a user choose to pause, the hypervisor has the possibility of $\frac{X_1-X_0}{X_0}$ to notify *production* and *rCDN* to pause along with the user while the *experiment* continues moving forward.

Here we introduce several new functions which are sent from the hypervisor to streaming machines to implement such orchestration. TABLE II lists these key API functions between streaming machines and the streaming hypervisor.

p.pause(), c.pause() and *e.pause()* are called by the hypervisor in *situation a*. For *situation b, e.pause(t)* and *c.reduce(t)* are called. For *situation c, p.pause()* and *c.enlarge()* are called. The pseudo-code for the distributed algorithm is shown in Fig.5.

2) Protection Issue: The idea that the window length of rCDN is flexible also brings a key issue. In *situation b*, the decrease of the window length of rCDN may affect real viewers' quality of experience because their time for downloading missing pieces from CDN is reduced. For *situation c*, if the window length enlarges too much that the right boundary of experiment is close to the end of the movie, this user is forced to quit testing.

To address this issue, we implement a simple distributed control mechanism. Every certain time, like 5s, the hypervisor will call the function c.getLength() to get the length of the task window of rCDN. Once it reduces or enlarges beyond the range we defined, the user is notified to have an early departure.

To reduce the possibility of early departures, we compute the recommended value for the initial window length of *rCDN*. Given the probability distribution function of pause duration as f(x), where x is defined as the pause duration and f(x) represents the probability accordingly. The mathematical expectation of x can be represented as $E(x) = \int_0^\infty xf(x)d(x)$. If $X_1 > X_0$, the additional $(X_1 - X_0)$ simulated pause of *experiemnt* will reduce the length of *rCDN* by an expected value of $(X_1 - X_0) \cdot \int_0^\infty xf(x)d(x)$. This is the minimum value we recommend for the window length of *rCDN*.

B. Drag Emulation

Here we still assume that we already know the frequency that actual users decide to drag and the average of it is defined Client *i*, upon receiving X_1 and X_0 : 01. switch $(cmp(X_1, X_0))$ { 02. **case** $X_1 = X_0$: 03. if (the pause behavior of the user is notified) 04. **call** p.pause(), c.pause(), e.pause(); 05. if (the behavior that the user stops pause is notified) 06. call p.restore(), c.restore(), e.restore(); 07. break; 08. case $X_1 > X_0$: 09. k_0 = the initial value of the playpoint; 10. l_0 = the whole length of the movie; for $(k = k_0; k < l_0; k + \frac{l_0}{X_1 - X_0})$ 11. 12. Draw the pause duration t and guarantee that the set of t obeys given distribution; 13. **call** c.reduce(t), e.pause(t); 14. break: 15. **case** $X_1 < X_0$: 16. if (the pause behavior of the user is notified) $\mu = \frac{X_0 - X_1}{X_0};$ 17. 18. if $(random() < \mu)$ 19. call p.pause(), c.enlarge(); if (the behavior that the user stops pause is notified) 20.

Fig. 5. Algorithm with decentralized control for each client i to emulate pause behavior.

call p.restore(), c.restore();

21.

22.

break;

as Y_0 . We desire to make evaluations based on this video for the average frequency of drag as Y_1 .

For drag emulation, we focus on the situation of $Y_0 = Y_1$. In this situation, the behavior of the task windows of the three streaming machines should be consistent with the behavior of users. The new playpoint of *production* after drag should be the playpoint chosen by the real user. Challenge here is that if we handle real users' drag behavior with simplistic notifications from hypervisor about the playpoint change of all three streaming machines, *production* and *rCDN* will download pieces to fulfill their empty task windows. Such downloading behavior will cause unnecessary interference to *experiment* as the downloading capability of the network is limited and the accuracy of testing will get impaired.

The approach proposed here is this: when the drag behavior of a user is notified, the hypervisor will inform the *production* of its new playpoint and the client can continue viewing the video after the drag delay. The *rCDN* and *experiment* are controlled to depart the testing locally. They will rejoin the testing channel after the buffer time Δt which is notified by the hypervisor. Two observations should be guaranteed when they rejoin the test: (1) pieces at the range for *experiment* should be empty; and (2) pieces for *production* and *rCDN* should be full. *Production* and *rCDN* can fulfill their task windows directly from the dedicated CDN during the buffer time Δt .

Thus the total testing time for a certain client *i* changes from $(t_{leave,i}-t_{start,i})$ to $(t_{leave,i}-\sum_{1}^{m} \Delta t_i-t_{start,i})$, where $t_{leave,i}$ and $t_{start,i}$ represent the departure time and start time of client *i* respectively and Δt_i means the defined buffer time for client *i*. The formula to compute the piece missing ratio of *experiment* should be changed accordingly.

When the drag frequency of actual users Y_0 is not equal to

TABLE II. API FUNCTIONS BETWEEN STREAMING MACHINES AND HYPERVISOR.

Call	Direction	Description
x.pause(t ⁻¹)/x.pause()	$H \rightarrow M^2$	Hypervisor notifies the streaming machine to stop its task window from moving forward while the downloading continues.
c.reduce(t)	$H \rightarrow M$	Hypervisor notifies the rCDN to advance its left boundary and freeze the right boundary at the same time. The downloading continues.
c.enlarge()	$H \rightarrow M$	Hypervisor notifies the rCDN to advance its right boundary and freeze the left boundary at the same time. The downloading continues.
x.restore()	$H \rightarrow M$	Hypervisor notifies the streaming machine to move forward and the length of its task window is fixed.
¹ The parameter t is used to notify M how long it should keep execution of the funtion before restoring to its former state.		

² H: hypervisor, M: machine. $H \to M$: APIs are implemented by M and called by H.

the frequency Y_1 based on which we want to make evaluations. We desire to arrange current real users to depart the testing and select suitable substitutes to continue. However there are many issues unsolved now and details will be discussed in further research.

C. Replace Early Departed Clients

Early departure may occur due to two different reasons in VoD. One is viewer-initiated operations and the other is the command of the hypervisor because the length of the task window of rCDN exceeds the maximum threshold we defined.

For both situations, the early departed clients will piggyback a small state snapshot in the disconnection message which includes parameters such as the scheduled arrival time of the client and their current playpoint.

It is the orchestrator's duty to select a substitute from the users who have not joined testing yet. In ShadowVoD, the playpoint of substitute should be close to the playpoint which is included in the disconnection message sent by the early departed client. Here we adopt a centralized orchestration which means the substitutes are selected by the orchestrator.

Every certain time, users who have not joined testing should inform the orchestrator of their playpoints. The orchestrator builds a data sheet to record this. Upon detecting an early-departed client, the orchestrator will notify the user whose playpoint is closest to the playpoint of early-departed client to join testing.

V. EVALUATIONS

In this section, we evaluate the practicability of ShadowVoD on a complete VoD streaming system we implement. We focus on the testification that, by collecting the piece missing ratio of *experiment* in ShadowVoD, we can accurately evaluate the performance of VoD networks. We also attest that the distributed algorithm to emulate pause behavior proposed in Section IV achieves the desired pause-behavior scenarios.

In the test, we arrange for 100 clients to join the testing at 5-second interval. They continue playing for 100 seconds after all clients have joined. In this paper we focus on the evaluation of experiment accuracy as the protection issue has been proved by ShadowStream. We remove the CDN capacity limitation which means all pieces missed by the *experiment* can be repaired by the dedicated CDN and viewers' quality of experience can be guaranteed.

A bug is injected to the *experiment* on purpose. We divide the index of each piece by 20; if the remainder is equal to 1, the corresponding piece will not be downloaded or uploaded. We set the configuration like this to prove that even simple parameter changes may incur serious performance impact and fully evaluations are necessary to guarantee reliable performance of VoD networks.

A. PCE design with pause and drag behavior omitted

Firstly, we collect the piece missing ratio of the buggy version by running the *experiment* alone. The result is shown in the second column of Table III. We should notice that when the *experiment* is run alone, its behavior is totally the same with actual *production*. Then, we use our *PCE* design. Results shown in the third column of Table III come up to our expectations that the measured piece missing ratio of *experiment* is accurate compared with the result when the buggy version is run alone at a negligible error. The piece missing ratio at p_{play} is 0% because CDN repairs all the pieces missed by the *experiment*.

TABLE III. PCE DESIGN WITH PAUSE AND DRAG BEHAVIOR OMITTED

	Buggy	PCE
eplay Missed	5.51%	5.46%
p _{play} Missed	N/A	0%

The cumulative distribution functions of the piece missing ratio of all 100 clients with and without ShadowVoD are shown in Fig.6. We can see that by collecting the piece missing ratio of *experiment* in ShadowVoD, the performance of the VoD networks can be evaluated outle accurately.

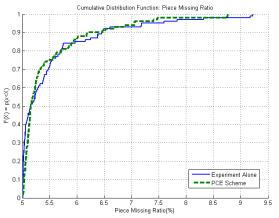


Fig. 6. Piece missing ratio of 100 clients

B. PCE design with pause emulation

Next, we take the pause behavior of clients into consideration and testify that after introducing the methodology of flexible window length of rCDN, experiment accuracy can still be guaranteed. We orchestrate that actual clients choose to pause at the rate of one time every 100 seconds. Thus the *production* and rCDN of the first joined client shall pause 6 times during its 600-second play time. We still consider the three situations presented in Section III and the *experiment* is orchestrated to pause 6 times in *situation a*, 8 times in *situation*

b, 4 times in *situation c*. The pause times of all later joined clients obeys the same rate with the first one.

To simplify the problem, we assume that the pause duration of actual viewers is a discrete random variable which obeys uniform distribution denoted by $T \sim U(5,15)$ in terms of seconds. The additional two pauses we simulate will reduce the length of *rCDN* in the range between 10 second and 30 seconds . We fix the length of *rCDN* window as 35 seconds to avoid early departures. We should notice that the window length of *rCDN* in actual deployment only need to be set to the recommended value according to the formula given in Section IV as the orchestrator can always select suitable substitutes for early departed clients.

As we adopt the distributed algorithm shown in Fig.5, in *situation c* each client *i* independently control the simulated *experiment* utilizing the probability $\mu = \frac{X_0 - X_1}{X_0}$. Once the pause behavior of a client is notified, the hypervisor has the possibility of μ to inform the *experiment* to continue moving forward. In our evaluations, the probability $\mu = \frac{1}{3}$ and the simulated pause times X_1 is expected to be 4. The arithmetic average value of pause times of all 100 clients in our evaluations is 3.97.

To testify the simulated *experiment* can evaluate the performance of the VoD networks accurately, we run the buggy version alone with pause frequency followed by 4, 6, 8 for the first joined client. The pause times of later joined clients are orchestrated at the same rate.

TABLE IV. EXPERIMENT ACCURACY WITH ELASTIC TASK WINDOW

	4 Pause Times		6 Pause Times		8 Pause Times	
	Buggy	PCE	Buggy	PCE	Buggy	PCE
eplay Missed	5.58%	5.33%	5.43%	5.38%	5.64%	5.27%

TABLE IV shows the comparison of piece missing ratio between those collected when the buggy version of *experiment* is run alone and when our ShadowVoD is implemented. We can see that in all three situations, the experiment accuracy can always be guaranteed.

C. PCE design with drag emulation

In our evaluations, 50 clients are orchestrated to drag the progress bar 20 seconds forward every 50 seconds. The *production* will have 5-second drag delay before resuming moving again. Firstly, we run the buggy version of *experiment* alone. Pieces lost during the drag delay are omitted when computing the piece missing ratio. The result is shown in the second column of TABLE V.

Then we use our *PCE* design. We set the buffer time Δt as 5-second which is equal to the drag delay. This means once the drag behavior of a client is notified, the *experiment* and *production* will locally quit the testing and rejoin again after 5 seconds. Then the behavior of *experiment* in ShadowVoD is consistent with actual *production* when computing the piece missing ratio. The piece miss ratio at e_{play} is 5.56 % and it evaluate the performance of the VoD networks accurately with a negligible error.

VI. CONCLUSIONS

We implemented the *PCE* scheme in VoD networks to provide large-scale, realism performance evaluations. To create

TABLE V.	PCE DESIGN	WITH DRAG	EMULATION
	I CL DLDION	min biano	Differention

	Buggy	PCE
eplay Missed	5.85%	5.56%

desirable testing client behavior scenarios of pause and drag for behavior emulation, a novel methodology of elastic window length of *rCDN* and a rejoin mechanism of certain streaming machines are achieved. We proposed a centralized mechanism to select suitable substitutes for early-departed clients. We demonstrated the benefits of ShadowVoD through extensive evaluations. The results showed that our ShadowVoD can always achieve experiment accuracy.

In the future, we will work on the further research of drag emulation especially situations where actual frequency is not equal to the simulated frequency of which we want to make evaluations.

ACKNOWLEDGMENT

The authors would like to thank anonymous reviewers for their valuable comments. This work is partially supported by "National Natural Science Foundation of China (No. 61202107, No.61100220, No. 61202303)", by "National High Technology Research and Development Program of China (863 Program No. 2014AA01A702)", by "Natural Science Foundation of Hubei Province (No. 2014CFB1007), by "National Key Technology Research and Development Program of China (No. 2012BAH46F03)", and by the "Fundamental Research Funds for the Central Universities".

REFERENCES

- M. Mu, W. Knowles, and N. Race, "Understanding your needs: An adaptive vod system," in *Multimedia (ISM), 2012 IEEE International Symposium on.* IEEE, 2012, pp. 255–260.
- [2] I. Cisco, "Cisco visual networking index: Forecast and methodology, 2011–2016," CISCO White paper, pp. 2011–2016, 2012.
- [3] V. Pai, K. Kumar, K. Tamilmani, V. Sambamurthy, and A. E. Mohr, "Chainsaw: Eliminating trees from overlay multicast," in *Peer-to-peer systems IV*. Springer, 2005, pp. 127–140.
- [4] F. Picconi and L. Massoulié, "Is there a future for mesh-based live video streaming?" in *Peer-to-Peer Computing*, 2008. P2P'08. Eighth International Conference on. IEEE, 2008, pp. 289–298.
- [5] S. Sundaresan, W. De Donato, N. Feamster, R. Teixeira, S. Crawford, and A. Pescapè, "Broadband internet performance: a view from the gateway," in ACM SIGCOMM computer communication review, vol. 41, no. 4. ACM, 2011, pp. 134–145.
- [6] M. Dischinger, A. Haeberlen, K. P. Gummadi, and S. Saroiu, "Characterizing residential broadband networks," in *Internet Measurement Conference*, 2007, pp. 43–56.
- [7] R. Krishnan, H. V. Madhyastha, S. Srinivasan, S. Jain, A. Krishnamurthy, T. Anderson, and J. Gao, "Moving beyond end-to-end path information to optimize cdn performance," in *Proceedings of the* 9th ACM SIGCOMM conference on Internet measurement conference. ACM, 2009, pp. 190–201.
- [8] C. Tian, R. Alimi, Y. R. Yang, and D. Zhang, "Shadowstream: performance evaluation as a capability in production internet live streaming networks," in *Proceedings of the ACM SIGCOMM 2012 conference on Applications, technologies, architectures, and protocols for computer communication.* ACM, 2012, pp. 347–358.
- [9] Y. Huang, T. Z. Fu, D.-M. Chiu, J. Lui, and C. Huang, "Challenges, design and analysis of a large-scale p2p-vod system," in ACM SIGCOM-M Computer Communication Review, vol. 38, no. 4. ACM, 2008, pp. 375–388.
- [10] E. Campione and J. Véronis, "A large-scale multilingual study of silent pause duration," in *Speech Prosody 2002, International Conference*, 2002.